



## STYLE SUPER SMOOTH ACRYLIC DISTEMPER

Design your home with Style Super Smooth Distemper. Its enhanced smoothness\* will be evident, from the first instance that you run your fingers on the wall.

## **PRODUCT FEATURES#**



# SUPERIOR SMOOTHNESS

Micro-particle formula guarantees a flawless finish



# **EXCEPTIONAL BRIGHTNESS**

Superior bright shades to ensure exceptional brightness



# IMPROVED OPACITY

Improved hiding to ensure increased coverage



## EASE OF APPLICATION

Smooth and hassle-free application with brush and roller



#### WATER RESISTANCE

Higher water resistance proven via water dip test

## **PRODUCT DETAILS**



## **3 BASES AVAILABLE**

White, Pastel and Mid-Tone

### **COVERAGE**

7.43-9.29 sq.m/kg# (80-100 sq.ft/kg#) for 2 coats (On Primer + Acrylic Putty + Primer)



**PACK SIZES** 



## **PROCESS TO APPLY**

#### **PRE PAINTING STEPS**



#### 1. Plaster

New masonry surfaces require complete curing. It's recommended to water-cure daily for 28 days



#### 4. Filling of Holes and Dents

To repair dents and holes, choose between cement putty or a combination of white cement and fine sand, mixed at a 1:3 ratio



#### 2. Cleaning

Clean surface thoroughly, removing loose paint, dust, or grease. Remove fungus, algae, or moss with wire brushing and water. Areas affected by growth require specific biowash treatment



## 5. Special Instructions for Interior

Before applying to interior surfaces with continuous seepage or dampness, address and rectify the source of leakage




### 3. Filling of Cracks

To fill cracks up to 3mm, use Birla Opus Alldry Crack Master. For larger cracks, use a 1:4 ratio of cement to river sand for plastering. For extensive cracks, consult a structural engineer for repair before painting

Version No. SB0004/04/2024

For more details visit www.birlaopus.com. Please refer to Birla Opus Style Super Bright product warranty document Kindly note that this datasheet supersedes all preceding versions.

\*Shades may vary depending on the wall and light conditions. Please consult your nearest authorised dealer to confirm on the shade availability.







#### **PAINTING STEPS**

- Apply one coat of Birla Opus Primer (WT/ST)
- Allow it to dry for 4-6 hrs for WT & 6-8 hrs for ST
- Apply one/two coats of Birla Opus Acrylic Putty to fill dents, minor cracks, smoothen and level the surface depends on condition of the substrate
- Allow it to dry for 4-6 hrs
- Sand with emery paper No. 180/320, then wipe away any loose powder
- Apply one coat of Birla Opus Primer (WT/ST)
- Allow it to dry for 4-6 hrs in case of WT and 6-8 hrs for ST
- Sand with emery paper No. 320, then wipe away any loose powder
- Gradually mix 1 kg of Birla Opus Style Super Smooth Distemper with 600-650ml of clean water
- Apply 2-3 coats using a brush and roller, allowing 4-6 hrs between each coat

#### **PRECAUTIONS**

- Refrain from applying the product when the temperature is anticipated to fall below 10°C or within 4 hours of application. Do not apply if relative humidity >90%
- Ensure the brush is not excessively thinned or extended during application
- Utilize Birla Opus machine colorants exclusively for tinting purposes
- Thoroughly stir and strain the product before application
- Tinted paints necessitate vigorous shaking after both the addition of tint and before use
- Store the product in well-ventilated areas with the lid securely closed, away from potential ignition sources and flames
- Keep the product out of reach of children and away from eatables
- In case of skin contact or eye contact, rinse thoroughly with plenty of water and seek medical advise immediately
  May be harmful if swallowed.In case of ingestion,seek
- immediate medical attention
- Do not breathe vapor or spray, wear a suitable nosepad
- during sanding and surface preparation to avoid dust inhalation

### **TECHNICAL INFORMATION**



#### **DRYING TIME**

Surface dry time 30–45 mins (Varies on climatic conditions)



#### **RECOATING**

4-6 hrs (Varies on climatic conditions)



#### **THINNING**

60-65%



## FLASH POINT

Not applicable. This is a water based product and is non-flammable



## STABILITY OF THINNED PAINT

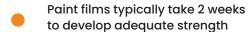
Strictly use within 24 hrs



#### **SHELF LIFE**

36 months

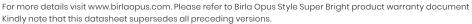
### **POST APPLICATION INSTRUCTIONS**



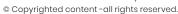


Maintaining a clean and well-kept living space contributes to the longevity of the finish





\*Shades may vary depending on the wall and light conditions. Please consult your nearest authorised dealer to confirm on the shade availability.





## **#TERMS & CONDITIONS**

## Superior / Exceptional Brightness:

Against majority of the players in the same product category, basis internal lab tests and field validation reports

#### **Improved Opacity:**

Against majority of the players in the same product category, basis internal lab tests and field validation reports

#### Ease of application:

Against majority of the players in the same product category, basis field validation reports

#### Water resistance:

Against majority of the players in the same product category, basis internal lab tests

#### Coverage:

Surface preparation & painting steps for each product should be followed as recommended in its Product Information Sheet (PIS)

As per internal lab tests

Actual coverage may change from the mentioned coverage depending on the method of application and surface condition

#### **Enhanced smoothness/Superior Smoothness:**

Basis field validation reports

### Micro-particle formula:

Formulation level changes to ensure finer particles

#### **Increased colour options:**

Against majority of the players in the same product category

For further details, please reach out to our team via either of the following methods:

Contact number: 1800-120-1234, Email ID: opuscare@adityabirla.com

